



# CONTENTS

4 INTRODUCTION TO BERECO

THE RANGES

14

26

• The CLASSIC Range

The CREATIVE Range

18 • The STABLE Range

22 SIDELIGHTS & FANLIGHTS

23 BESPOKE INSPIRATION

24 IRONMONGERY

ABOUT BERECO

28 CONTACT US

# LUXURY TIMBER ENTRANCE DOORS FOR SUSTAINABLE LIVING

At Bereco, we believe an Entrance Door should be more than just functional. It should embody quality, sustainability, security, and beauty. Each Door we create is built to stand the test of time, blending expert craftsmanship with cutting-edge manufacturing.

#### Sustainable

Sustainability is at the core of our business. We only use timber from certified responsibly managed forests, ensuring each Door is environmentally friendly and built to last with an expected life span of 60+ years. With Bereco, you are choosing a Timber Entrance Door that will not only enhance your home, but also contributes to protecting our planet.

#### Secure

Your home's security is our priority. Our timber Doors are designed and tested to the highest security standards, including PAS24:2022 and Secured By Design, and feature only the highest quality materials and insurance-approved locking systems.

#### **Functional**

Our timber Doors are crafted with functionality in mind, combining practical features with high performance. From thermal efficiency, with whole Door U-values starting from 0.99W/m²K, to sound insulation of up to 42dB and excellent weather resistance, our Doors provide comfort and convenience without compromising on style.

#### Beautiful

A Door is the first impression of your home. At Bereco, every Door is bespoke, and crafted to suit individual tastes. Meticulously finished, each Door boasts a stunning look that enhances any entrance with elegance and charm.

All information in this brochure is correct to the best of our knowledge at the time of creation. Bereco reserves the right to alter products and specifications without prior notice. Colours may vary from those illustrated. All rendered visuals in this brochure are for illustrative purposes only and may differ from the actual product.

# DESIGN THE ENTRANCE DOOR OF YOUR DREAMS

Our Doors are bespoke manufactured to order, allowing for complete customisation.

#### Glass:

double or triple glazed, with a range of specialist glazing options & coloured glass.

#### Layout:

change the number and position of all rails and panels.

#### Finishes:

customise frame & leaf, both interior & exterior, from 8 different paint & stain collections.

Glazing designs: a range of glazing bar and lead options.

#### Ironmongery:

an extensive range of handles, escutcheons, letterplates, Door knockers and more.

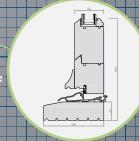


#### **Panels** sed & field


raised & fielded boarded or flat panels.



Featuring a robust 68mm thick Door leaf for a sturdy, luxurious feel.



# THE CLASSIC RANGE



## ESSENTIAL STYLES

A collection of classic front and back Door designs that complement any home.



Ask about a consultation and design the Door of your dreams today!

www.bereco.co.uk




# PRESTIGE STYLES

A collection of standout styles designed to impress, bringing the wow factor to your home.



Ask about a consultation and design the Door of your dreams today! www.bereco.co.uk



# COTTAGE STYLES

A collection of charming designs that capture the timeless appeal of country living.



Ask about a consultation and design the Door of your dreams today! www.bereco.co.uk

# CLASSIC RANGE ZFEATURES

#### Design

Create a unique statement entrance with a bespoke Bereco Entrance Door, supplied pre-hung for easy installation. Choose from single or double timber Doors, inward or outward opening, with optional fanlights and sidelights—either integrated within the frame or supplied separately for on-site coupling. With a robust 68mm Door leaf—nearly an inch thicker than standard Doors—our solid craftsmanship ensures unmatched quality and durability.

#### **⊘** Security

Combining style with security, Bereco Doors are 3rd party tested and certified to the BlueSky high security door scheme, PAS24:2022 and Secured By Design. They feature multi-point espagnolette locking and an ERA Fortress 3-Star Neighbourhood Watchapproved cylinder for complete peace of mind.

#### **⊘** Functionality

Choose a handle-operated or key-only operated 3-point espagnolette locking system. Fully 3D-adjustable hinges ensure smooth operation throughout the seasons. Opt for internal thumbturn cylinders for keyless operation indoors, and select suited locks for multiple Doors, allowing you to unlock your entire property with a single key.

#### Personalisation

Our Classic Entrance Doors come with a choice of Contemporary beading for a sleek, modern pencil-round look or Traditional beading featuring decorative Ovolo mouldings and external 'putty line' chamfers. Customise further with glazing bars, leaded designs, or coloured glass to replicate original features or create your own unique design.

#### **⊘** Finish

We offer thousands of colour options, including RAL, BS & NCS colour charts, plus Farrow & Ball, Fired Earth, and Earthborn colour matching, along with a range of premium stain finishes. Choose single colour, dual colour, or mix and match the Door frame and leaf. Our eco-friendly, water-based paints and stains are long-lasting and backed by a 10-year warranty.

#### **⊘** Ironmongery

Select from a wide range of high-quality ironmongery and hardware, including handles, knockers, letterplates, and more—available in up to 11 finishes (see page 24).

#### ✓ Glazing

Choose from double or triple glazing, with U-values starting from 1.0W/m<sup>2</sup>K. We also offer specialist glazing options, including acoustic and anti-sun glass, as well as obscured patterns for enhanced privacy.

#### ✓ Threshold

We provide threshold solutions for every flooring type, including a Part M-approved Stormguard aluminium mobility threshold in matt aluminium or matt gold. Additional options include a solid 140mm hardwood subcill, or a 92mm subcill with multiple cill extensions from 25mm to 140mm.



Ud Values from 1.0W/m<sup>2</sup>K



Wind Load 800 Pa Tested to perform against winds of 78mph

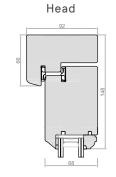


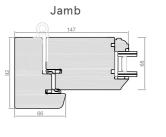
Water Tightness 600 Pa Tested to withstand driving rain at 68mph



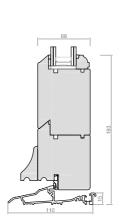
Sturdy Door Leaf 68mm thick compared to industry standard of 44mm or 54mm

#### **⊘** Typical Sections:






Standard Threshold



Mobility Threshold



# THE CREATIVE RANGE



# MODERN STYLES

A collection of sleek, modern designs for a bold and stylish entrance.



Ask about a consultation and design the Door of your dreams today!

www.bereco.co.uk

# CREATIVE RANGE FEATURES

#### O Design

Create a sleek, contemporary facade with a bespoke Creative Entrance Door from Bereco, supplied pre-hung ready for installation. Choose from single or double timber Doors, inward or outward opening, with optional fanlights and sidelights-either integrated within the frame or supplied separately for on-site coupling. The robust 68mm deep flush panels are thermally insulated with fibreglass reinforcements and aluminium stabilisation layers ensure the highest levels of home security and thermal performance.

Bereco Doors are 3rd party tested and certified to the BlueSky high security door scheme, PAS24:2022 and Secured By Design. They include multi-point espagnolette locking and feature an ERA Fortress 3 Star Neighbourhood Watch approved cylinder for complete peace of mind.

#### **⊘** Functionality

Choose a handle-operated or key-only operated 3-point espagnolette locking system. Fully 3D-adjustable hinges ensure smooth operation throughout the seasons. Opt for internal thumbturn cylinders for keyless operation indoors, and select suited locks for multiple Doors, allowing you to unlock your entire property with a single key.

#### Personalisation

Our Creative Entrance Doors feature a flush insulated panel with minimalist lines and contemporary styling. Create your ideal design with with bespoke smartline groove patterns and inset glazed panels with a variety of clear, obscured and colour glazing options to create a truly distinctive entrance.

#### **⊘** Finish

We offer thousands of colour options, including RAL, BS & NCS colour charts, plus Farrow & Ball, Fired Earth, and Earthborn colour matching, along with a range of premium stain finishes. Choose single colour, dual colour, or mix and match the Door frame and leaf. Our eco-friendly, water-based paints and stains are long-lasting and backed by a 10-year warranty.

#### ✓ Ironmongery

Select from a wide range of high-quality ironmongery and hardware, including handles, knockers, letterplates, and more—available in up to 11 finishes (see page 24).

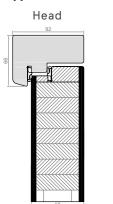
#### **⊘** Glazing

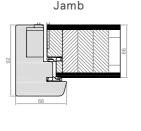
Choose from double or triple glazing, with U-values starting from 0.99W/m2K. We also offer specialist glazing options, including acoustic and anti-sun glass, as well as obscured patterns for enhanced privacy.

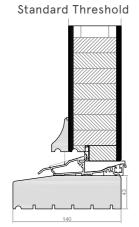
#### ✓ Threshold

We provide threshold solutions for every flooring type, including a Part M-approved Stormguard aluminium mobility threshold in matt aluminium or matt gold. Additional options include a solid 140mm hardwood subcill, or a 92mm subcill with multiple cill extensions from 25mm to 140mm.

#### **⊘** Typical Sections:









0.99W/m<sup>2</sup>K



Wind Load 800 Pa

Tested to perform against winds of 78mph

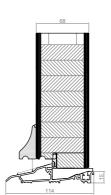



Water Tightness 600 Pa Tested to withstand driving rain at 68mph



68mm thick compared to industry standard of 44mm or 54mm







# THE STABLE RANGE

## COUNTRY STYLES

Traditional Stable Doors, perfect for a quintessential country home.



Ask about a consultation and design the Door of your dreams today! www.bereco.co.uk

# STABLE RANGE FEATURES

#### **Design**

Add country charm to your home with a Stable Door from Bereco, supplied pre-hung for easy installation. Our Stable Doors are inward-opening with optional fanlights and sidelights, either integrated within the frame or supplied separately for on-site coupling. With a robust 68mm Door leaf—nearly an inch thicker than standard Doors—our solid craftsmanship ensures unmatched quality and durability.

#### **⊘** Security

Bereco Stable Doors feature independent multi-point locking espagnolettes for both the top and bottom leaf, ensuring your home remains safe and secure. The top leaf is handle-operated with an ERA Fortress 3-Star Neighbourhood Watch-approved cylinder, while the bottom leaf is secured by an internal locking handle.

#### **⊘** Functionality

Fully 3D-adjustable hinges ensure smooth operation throughout the seasons. Opt for internal thumbturn cylinders for keyless operation indoors, and select suited locks for multiple Doors, allowing you to unlock your entire property with a single key.

#### **Personalisation**

Our Stable Doors come with a choice of Contemporary beading for a sleek, modern pencil-round look, or Traditional beading, featuring decorative Ovolo mouldings and external 'putty line' chamfers. Customise further with glazing bars, leaded designs, or coloured glass to replicate original features or create your own unique design.

#### Finish

We offer thousands of colour options, including RAL, BS & NCS colour charts, plus Farrow & Ball, Fired Earth, and Earthborn colour matching, along with a range of premium stain finishes. Choose single colour, dual colour, or mix and match the Door frame and leaf. Our eco-friendly, water-based paints and stains are long-lasting and backed by a 10-year warranty.

#### **⊘** Ironmongery

Select from a wide range of high-quality ironmongery and hardware, available in up to 11 finishes (see page 24).

#### **⊘** Glazing

Choose from double or triple glazing, with U-values starting from 1.3W/m²K. We also offer specialist glazing options, including acoustic and anti-sun glass, as well as obscured patterns for enhanced privacy.

#### ✓ Threshold

We provide threshold solutions for every flooring type, including a Part M-approved Stormguard aluminium mobility threshold in matt aluminium or matt gold. Additional options include a solid 140mm hardwood subcill, or a 73mm subcill with multiple cill extensions from 25mm to 140mm.



Ud Values from 1.3W/m<sup>2</sup>K



Wind Load 800 Pa Tested to perform against winds of 78mph

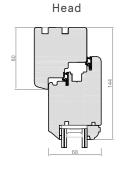


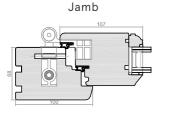
Water Tightness 600 Pa Tested to withstand driving rain at 68mph

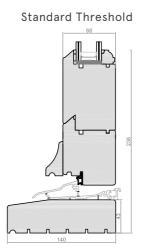


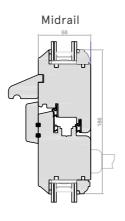
Sturdy Door Leaf 68mm thick compared to industry standard of 44mm or 54mm

#### **⊘** Typical Sections:











# SIDELIGHTS & FANLIGHTS

Every Bereco Entrance Door can be customised with bespoke fanlights and sidelights, enhancing both the aesthetic appeal and functionality of your home.

Our fanlights and sidelights can be tailored to complement any Door style, allowing natural light to flood your entrance while maintaining privacy and security. Crafted with the same attention to detail and quality as our Doors, these elegant additions feature all the same design options, including a range of glazing options, panels, glazing bars, obscured glass and more. They can be manufactured as a single frame with the Doors, or supplied seperately to be coupled on site.

With Bereco, you have the flexibility to create a truly unique entrance that perfectly suits your home's character and style.

# Integrated Fanlight Sections Fanlight Head 8 68 88

# Transom SQ Top of Door Leaf

# Integrated Sidelight Sections Door leaf hinge side light Jamb Mullion Mullion Jamb Mullion Jamb



# BESPOKE DESIGN INSPIRATION with sidelights & fanlights

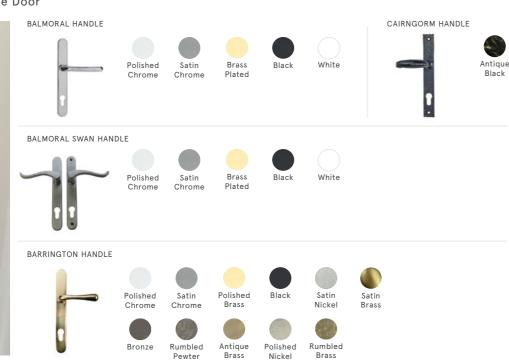


### DOOR IRONMONGERY

#### **Handle Operated Locking System**

Classic Door | Creative Door | Stable Door





#### **Key Only Operated Locking System**

Classic Door | Creative Door

























Nickel











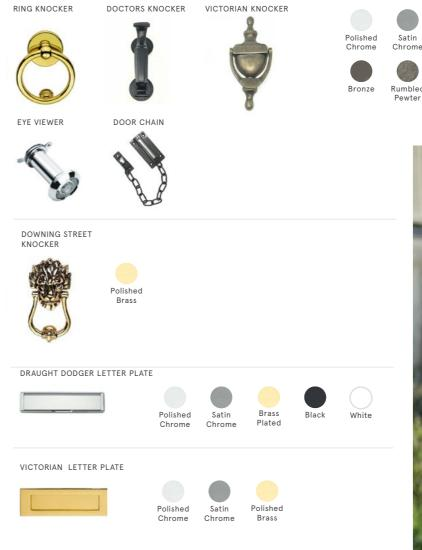








#### **Accessories**





Brass

Antique

Polished Nickel

Rumbled Brass

Visit bereco.co.uk/door-ironmongery to see our complete range of ironmongery



# WHAT MAKES BERECO DIFFERENT?

### **Industry Leading Service**

#### **Superior Performance**

When you choose Bereco, you are not just investing in exceptional timber Doors; you are investing in an industry-leading service experience. We are committed to ensuring that every step of the process is seamless and stress-free for our customers, which is reflected in our impressive 97% recommendation rate\*.

We understand that every project is unique, and our **expert design team** is here to bring your vision to life. Our designers work closely with you to understand your specific requirements, preferences, and architectural style. From traditional to contemporary, we have the expertise to create Doors that perfectly complement your home or building.

We are confident that we will **exceed your expectations** and deliver an Entrance Door that will transform your home into something truly remarkable.

### Flawless Quality

We utilise the most up-to-date manufacturing techniques at our **state-of-the-art** facility, offering unmatched quality and finish. We undergo annual testing of our Doors audited by third party certification body Bluesky Certification, with schemes covering our products' weather performance, security, manufacturing, paint application, material sourcing, and acoustic noise reduction.

All Bereco timber Doors come with a manufacturer's warranty. We are so confident in the quality of our Doors and our factory finishing that we give a warranty on our timber for 30 years and even offer a 10 year warranty against defects in manufacturing and factory finishes.

Bereco timber Doors come with enhanced security features built-in as standard. Home insurance approved multipoint espagnolette locking and Neighbourhood Watch approved ERA Fortress 3 star Door cylinders make ours some of the most secure wooden Doors on the market today.

Our timber Doors are designed with optimum energy efficiency in mind. Timber is an excellent insulator and we utilise high-performance glazing and weather seals to go above and beyond the requirements of the building regulations.

Our standard 24mm double glazing provides a sound reduction of 33dB and our specially designed acoustic double glazed units offer sound reduction of up to 42dB, ideal for properties with traffic noise or that are close to an airport.

#### Our Fthics

At Bereco, our mission has always been to supply beautifully bespoke timber Doors that do not cost the earth.

Our timber Doors are manufactured from either FSC®100% certified or 100% PEFC Origin certified timber. This means that every section of timber that we use has full traceability back to a forest that is certified as sustainably managed by an internationally recognised instituion, which is essential in helping in the fight against deforestation.

We are a proud and active member of the Alliance For Sustainable Building Products demonstrating our commitment to sustainability.











The mark of responsible forestry FSC\* C112780







26 27

## 01709 838188

www.bereco.co.uk info@bereco.co.uk

Bereco Group Units 4-5, Aspen Court Centurion Business Park Bessemer Way Rotherham \$60 1FB