

INTRODUCING

THE GALLERY COMPOSITE DOOR

Make A Statement

Whether you're returning home from a busy day or welcoming a visitor, you want your front door to create a great first impression so only the most stunning doors feature in our collection.

Take inspiration from our contemporary and traditional door styles to choose the look which compliments your home. Bold colours, finished to modern technical standards will not only enhance the appearance of your home but require virtually no maintenance so you can relax in the knowledge that the hard work has been done for you.





FITTED AS STANDARD

ULTION

Home Defence System

Make An Entrance

Let your door really make an entrance by selecting stylish accessories. Handles can be fitted in either modern handle positions or choose a more traditional door pull fitted centrally together with the heritage lock position.

Stunning glazing options allow you to flood your hallway with light, compliment the colour of the door with coloured glass, or maintain your privacy by choosing a solid door panel.

No need to worry about heat loss either as our doors are well insulated and we only use the most energy efficient glass.



Our Composite Door Collection is a complete range of thermally efficient composite doors manufactured to the highest quality standards. Choose from Traditional or Contemporary Styles to best suit your home.

We can also offer toplights and sidelights to accompany your door when required in either a matching composite side panel or glass options.

For disabled access we offer a Building Regulations Part M compliant aluminium threshold.





If an intruder snaps Ultion and breaks into your home we'll pay you £2000

Read all about Ultion on page 42.



How many times have you thought... have I locked my door?

We've all been there! With Kubu you'll never have to worry if your door is unlocked again.

Kubu uses smart and simple technology to monitor your lock in real time. You'll be able to check the status of your door no matter where you are, at any time of the day, right from the Kubu app on your phone.

All our doors can be equipped for Kubu smart – sensor technology. Simply visit www.kubu-home.com once your door is fitted, and you will never have to worry about whether you remembered to lock your door again. With Kubu say goodbye to uncertainty and hello to peace-of-mind.

Be sure it's secure

What does the Kubu App do?



It lets you see the status of your door (locked/unlocked)



in the world.



At anytime, day or night.



On all the doors in your home.



On all the homes that you look after



Get notifications with every turn of the key.



You can schedule notifications wher you want.



It shows the history of your doors.



You can share you door with family and friends.



Its perimeter feature stops you leaving your home unlocked.



Peace-of-mind with a 10 Year Security Guarantee and 10 Year Mechanical Warranty



Kubu gives me peace of mind; I can check if my daughter locked the door on her way out. 99



that nagging doubt about whether I remembered to lock the door; I just quickly check the app ??



Kubu smart locks are only available on doors with Lever/Lever or L/Pad handles

Lock Position Options

Sometimes the small details really make the difference. That's why we've even considered lock positions when it comes to creating the perfect door. Simply choose the option that best suits you to add the personal finishing touch.





The High Level Lock option allows you to place the lock higher up the door for all slam shut designs.



The Low Level Lock option places the lock in the central region of the door*

Pull Bar Length Options**

Big and chunky, small and dainty, the choice is yours. We have various pull bar lengths to let you add yet another personal stamp on your chosen door. Simply choose an option and we'll do the rest!

Low







^{**}Pull bars will be fitted outside as standard with a thumbturn inside.

^{*}Cylinder position may vary depending on the size of the door and threshold choice as each door is bespoke and made to order. Images are for illustration purposes only. Check with your Installer for more details.

Traditional Doors

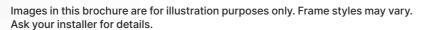
Traditional doors, replicating popular timeless designs, feature defined mouldings and realistic wood-grain embossing. Suitable for a variety of homes, these doors enhance entryway appearance. With a vast selection of styles, colours, and decorative glass options, they cater to diverse tastes. Furniture can be tailored, including the choice of finger pulls instead of standard lever handles.











Contemporary Doors

Grained contemporary doors replicate modern timber door styles. With colour matching cassettes to frame the glass, they offer a range of modern designs with a wide choice of glazing options.

Many doors offer the option of central glazing or offset glazing on the hinge side.




Urban Doors

The Urban range of modern doors has a smooth finish, creating a clean, modern look.



Side Lights and Top Lights



More information on page 38.

For larger openings, we offer a range of sidelights and toplights to complement the composite door. With a multitude of frame options

and decorative glass choices,

sidelights and toplights are

part of the entrance system.

designed to be an integral



Urban Seminole 4



The urban door is a truly futuristic contemporary door with a smooth finish



Urban Seminole 4 (Black) Cameo Glazing



Glacier



Midnight Black Bullion





Edge

Deco

Choose from either the patterned glazing options or a Pilkington obscured glass design. (Page 37)



Urban Seminole 4 (Slate) Deco Glazing



Urban Seminole 4 (Anthracite Grey) Midnight Black Glazing



Urban Seminole 4 (Silver Grey) Bullion Glazing



Urban Seminole 4 Shown In Blue With Edge Glazing

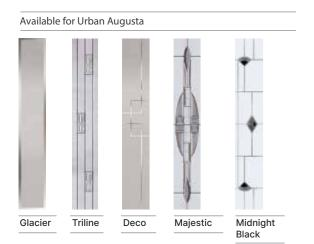
Urban Seminole 4 Shown In Bahia Blue With Glacier Glazing

8

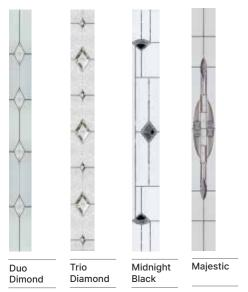
Urban Augusta / Urban Augusta Long



Urban Augusta is a smooth futuristic door which allows plenty of light into your home









Urban Augusta Long (Anthracite Grey) Edge Glazing



Urban Augusta (Chartwell Green) Triline Glazing



Urban Augusta Long (Agate Grey) Trio Diamond Glazing



Urban Augusta (White) Deco Glazing

Choose from either the patterned glazing options or a Pilkington obscured glass design. (Page 37)



Urban Augusta Shown In Black With Majestic Glazing Shown In Silver Grey With Glacier Glazing

Carnoustie, Penina & Birkdale

Our Most Popular Traditional Composite Doors



Carnoustie (Agate Grey) Majestic Glazing



Penina (Chartwell Green) Duo Diamond Glazing




Birkdale (Black) Grace Arch Glazing



Carnoustie (Moonshine) Cameo Glazing



Carnoustie
Shown In Anthracite Grey with Edge Glazing



* Only available with Carnousite door style

Choose from either the patterned glazing options or a Pilkington obscured glass design (Page 37)

^{**} Only available with Penina and Birkdale door styles

St Andrews

The Charming St Andrews Solid Door, Perfectly Reminiscent of the 1930s

Choose from either the patterned glazing options below or a Pilkington obscured glass design (Page 37)





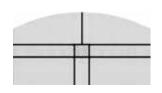
Trio Diamond

Oasis





Majestic





-<<>

Cameo



St AndrewsShown in Moonshine with Majestic Glazing









St Andrews (Black) Edge Glazing

St Andrews (Anthracite Grey) Cameo Glazing

St Andrews (Twilight)
Tate Glazing

St Andrews (Red) Oasis Glazing







Riviera, Portrush & Sunburst

Make a Statement with Our Stunning and Stylish Riviera, Portrush & Sunburst Doors



Riviera
(Chartwell Green)
Duo Diamond Glazing



Portrush (Red) Grace Glazing



Portrush Sunburst (Sliver Grey) Clear Glazing*



Portrush Sunburst (Agate Grey) Clear Glazing*



Clear glazing with integral bar feature in Sunburst door replicates astragal bars.

 $\hbox{*Sunburst door only available with clear or obscure glass.}\\$

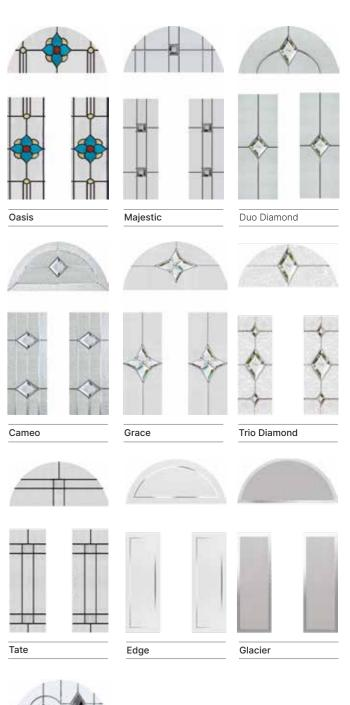


Portrush (Cotswold Blue) Tate Glazing



Riviera Shown In Blue with Oasis Glazing

Choose from either the patterned glazing options or a Pilkington obscured glass design (Page 37)



Midnight Black

Turnberry & Gleneagles

The beautiful and classic Turnberry & Gleneagles doors feature large windows that let natural light flood your hallway







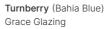
Gleneagles (Black) Tate Glazing




Gleneagles (Black) Cameo Glazing

Glacier





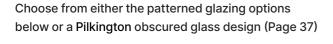


Edge

Lytham & Lytham Grid

With its large glazed area, the Lytham lets light flood through

Lytham Grid









Trio Diamond







Nordic

Midnight Black







Enclosed Mini Blind

*Lytham grid door only available with clear or obscure glass.



Shown In Slate Grey with Nordic Glazing










Lytham (Azure) Tate Glazing



Clear Glazing*





Lytham (Green) Cameo Glazing



STANDARD COLOUR COLLECTION





Shadow

Silver Grey

Agate Grey

Sage

Slate

Military Grey

Troon, Muirfield & Muirfield Solid

A traditional 6 panel door with either 2 or 4 small glazing details



Troon (Very Berry)
Tate Glazing



Muirfield (Vanilla) Majestic Glazing



Muirfield Solid (Black)

Muirfield Solid



Muirfield (Black) Midnight Black Glazing

23



Troon (Victory Blue)
Sycamore Glazing



Muirfield (Cotswold)
Trio Diamond Glazing

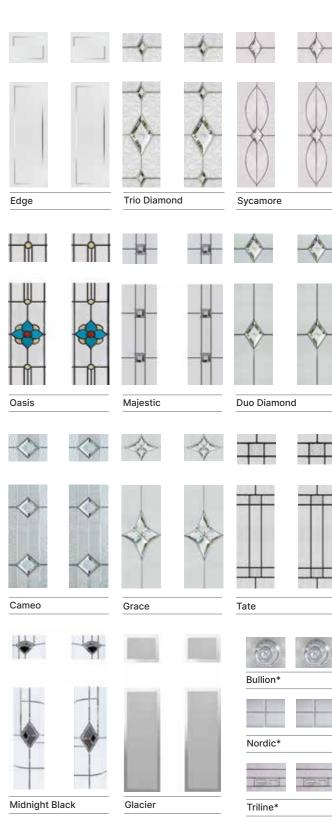


Troon (Agate Grey) Grace Glazing



TroonShown In Chartwell Green with Midnight Black Glazing

Choose from either the patterned glazing options or a Pilkington obscured glass design. (Page 37)



*Only available with

the Muirfield Door

Deco*

Farmhouse Belfry & Farmhouse Belfry 3

Opt for Heritage door furniture to achieve the look of a traditional door





Farmhouse Belfry (White) Bullion Glazing



Farmhouse Belfry 3 (Chartwell Green) Deco Glazing



Farmhouse Belfry 3 (Cotswold Blue) Cameo Glazing



Farmhouse Belfry Cameo Glazing



Farmhouse Belfry (Sliver Grey) Glacier Glazing



Farmhouse Belfry (Nimbus) Edge Glazing



Farmhouse Belfry (Rosewood) Bullion Glazing



Farmhouse Belfry (Military Grey) Deco Glazing



Edge



Cameo



Deco

Choose from either the patterned glazing options below or a Pilkington obscured glass design. (Page 37)



Farmhouse Belfry Shown In Anthracite Grey with Edge Glazing

Farmhouse Sunningdale



Farmhouse Sunningdale (Victory Blue) Duo Diamond Glazing



Farmhouse Solid (Agate Grey)



Farmhouse Sunningdale (Slate Grey) Tate Glazing



Choose from either the patterned glazing options below or a Pilkington obscured glass design. (Page 37)



Farmhouse Solid (Rosewood)



Farmhouse Sunningdale (Green) Trio Diamond Glazing



Farmhouse Sunningdale (Nimbus) Cameo Glazing



Farmhouse Solid (Anthracite Grey)



Farmhouse Sunningdale Shown In Slate Grey with Sycamore Glazing

Monza II - Solid, Augusta & Augusta Long

With its contemporary linear etch detailing, the Monza II is a stunning door available as a glazed or solid option



Monza II Augusta Long

Monza II Augusta Long (Victory Blue) Nordic Glazing



Monza II Augusta Long (Silver Grey) Trio Diamond Glazing




Monza II Solid (Agate Grey)

Monza II Augusta



Monza II Augusta (Chartwell Green) Glacier Glazing



Monza II Solid

Monza II Augusta Long (Anthracite Grey) Triline Glazing

Vilamoura

Give your home a contemporary twist with the Vilamoura and completely transform the look of your space



VilamouraShown In Cotswold with Glacier Glazing



Vilamoura Shown In Anthracite Grey with Majestic Glazing




Vilamoura (Bahia Blue) Oasis Glazing



Vilamoura (Slate Grey) Triline Glazing



Choose from either the patterned glazing options below or a Pilkington obscured glass design. (Page 37)



Augusta & Augusta Long

With its simple slim glazed panel and parallel pull handle, the Augusta has a clean modern style






Augusta Long (Shadow) Triline Glazing


Augusta (Cotswold) Majestic Glazing



Choose from either the patterned glazing options or a Pilkington obscured glass design. (Page 37)







Seminole 4

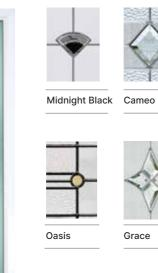
Midnight Black Glazing

A mediterranean style with four decorative lites allowing light to stream in without compromising your privacy





Seminole 4 (Moonshine) Cameo Glazing



Nordic









Duo Diamond





Glacier





Choose from either the patterned glazing options or a Pilkington obscured glass design (Page 37)





Seminole 4 (Citrine) Sycamore Glazing



Seminole 4 Shown In Victory Blue with Nordic Glazing

Seminole 4 Shown In Bolero with Edge Glazing

Decorative Glass

Pilkington Obscure Patterns



	C	on	npo	osi	te I	Dod	ors																		
Decorative Glass Design Availability	Birkdale	Carnoustie	Penina	Riviera	Portrush	Portrush Sunburst	Turnberry	Lytham	Lytham Grid	Troon	Muirfield	St Andrews	Gleneagles	F/House Belfry	F/House Belfry 3	F/House Sunningdale	Monza II Augusta	Monza II Augusta Long	Vilamoura	Augusta	Augusta Long	Seminole 4	Urban Seminole 4	Urban Augusta	Urban Augusta Long
Bullion	Х	X	X	Х	Х	Х	Х	Х	Х	Х	 ✓	Х	х	$\overline{\mathbf{V}}$	V	х	Х	Х	X	х	Х	 ✓	$\overline{\checkmark}$	х	x
Duo Diamond	V	$\overline{\checkmark}$	$\overline{\checkmark}$	$\overline{\checkmark}$	V	X	X	X	Х	V	V	X	X	X	X	 ✓	X	V	$\overline{\checkmark}$	X	V	 ✓	X	X	 ✓
Oasis	V	$\overline{\checkmark}$	$\overline{\checkmark}$	$\overline{\checkmark}$	$\overline{\checkmark}$	Х	Х	X	Х	V	V	V	Х	Х	Х	V	Х	X	$\overline{\checkmark}$	X	X	 ✓	X	X	х
Grace	V	$\overline{\checkmark}$	$\overline{\checkmark}$	$\overline{\checkmark}$	V	Х	V	V	X	V	V	Х	Х	X	X	V	Х	X	$\overline{\checkmark}$	X	X	V	X	X	х
Glacier	Х	$\overline{\checkmark}$	X	 ✓	$\overline{\checkmark}$	Х	$\overline{\checkmark}$	$\overline{\checkmark}$	Х	$\overline{\checkmark}$	$\overline{\checkmark}$	V	$\overline{\checkmark}$	$\overline{\checkmark}$	V	V	$\overline{\checkmark}$	V	$\overline{\checkmark}$	$\overline{\checkmark}$	V	V	V	V	$\overline{\checkmark}$
Nordic	Х	$\overline{\checkmark}$	X	Х	X	Х	Х	$\overline{\checkmark}$	Х	Х	$\overline{\checkmark}$	Х	Х	X	Х	Х	Х	V	$\overline{\checkmark}$	X	V	V	Х	X	$\overline{\checkmark}$
Triline	V	$\overline{\checkmark}$	$\overline{\checkmark}$	Х	X	Х	X	X	Х	Х	$\overline{\checkmark}$	X	Х	X	Х	Х	$\overline{\checkmark}$	$\overline{\checkmark}$	$\overline{\checkmark}$	$\overline{\checkmark}$	V	$\overline{\checkmark}$	Х	$\overline{\checkmark}$	$\overline{\checkmark}$
Midnight Black	V	$\overline{\checkmark}$	$\overline{\checkmark}$	V	V	X	X	$\overline{\checkmark}$	X	V	$\overline{\checkmark}$	X	X	X	X	V	V	V	$\overline{\checkmark}$	$\overline{\checkmark}$	$\overline{\checkmark}$	$\overline{\mathbf{V}}$	$\overline{\checkmark}$	$\overline{\checkmark}$	$\overline{\checkmark}$
Majestic	X	$\overline{\checkmark}$	X	$\overline{\checkmark}$	V	X	X	$\overline{\checkmark}$	X	$\overline{\checkmark}$	V	V	$\overline{\checkmark}$	X	X	V	$\overline{\checkmark}$	V	$\overline{\checkmark}$	$\overline{\checkmark}$	V	$\overline{\mathbf{V}}$	X	$\overline{\checkmark}$	$\overline{\checkmark}$
Cameo	$\overline{\checkmark}$	$\overline{\checkmark}$	$\overline{\checkmark}$	$\overline{\checkmark}$	V	X	$\overline{\checkmark}$	$\overline{\checkmark}$	X	$\overline{\checkmark}$	$\overline{\checkmark}$	V	$\overline{\checkmark}$	$\overline{\mathbf{V}}$	V	V	X	X	$\overline{\checkmark}$	X	X	$\overline{\mathbf{V}}$	$\overline{\checkmark}$	X	X
Edge	X	$\overline{\checkmark}$	X	$\overline{\checkmark}$	V	X	$\overline{\checkmark}$	$\overline{\checkmark}$	X	$\overline{\checkmark}$	$\overline{\checkmark}$	V	$\overline{\checkmark}$	V	V	V	X	V	$\overline{\checkmark}$	X	V	$\overline{\mathbf{V}}$	$\overline{\checkmark}$	X	$\overline{\checkmark}$
Trio Diamond	$\overline{\checkmark}$	$\overline{\checkmark}$	$\overline{\checkmark}$	$\overline{\checkmark}$	$\overline{\checkmark}$	Х	X	$\overline{\checkmark}$	X	$\overline{\checkmark}$	$\overline{\checkmark}$	$\overline{\checkmark}$	$\overline{\checkmark}$	X	Х	$\overline{\mathbf{V}}$	X	$\overline{\checkmark}$	$\overline{\checkmark}$	X	V	$\overline{\mathbf{V}}$	Х	X	$\overline{\mathbf{V}}$
Deco	V	$\overline{\checkmark}$	 ✓	Х	X	Х	X	X	X	X	$\overline{\checkmark}$	X	Х	$\overline{\checkmark}$	V	X	V	V	$\overline{\checkmark}$	V	V	V	V	V	$\overline{\checkmark}$
Sycamore	V	V	V	Х	X	Х	X	X	X	$\overline{\checkmark}$	$\overline{\checkmark}$	X	Х	Х	X	$\overline{\mathbf{V}}$	X	X	$\overline{\checkmark}$	Х	X	$\overline{\checkmark}$	X	X	X
Tate	V	$\overline{\checkmark}$	$\overline{\mathbf{V}}$	$\overline{\checkmark}$	V	Х	V	V	X	V	$\overline{\checkmark}$	V	$\overline{\mathbf{V}}$	Х	Х	 ✓	Х	V	$\overline{\checkmark}$	Х	V	$\overline{\mathbf{V}}$	X	X	$\overline{\checkmark}$
Enclosed Mini Blind	Х	X	X	Х	Χ	Х	Х	V	X	X	X	X	Х	Х	Х	X	X	X	X	X	X	X	X	X	X

Glazed Sidelights and Toplights

For our Glazed Sidelights, there is an option for a full glazed or a split glazed with a centre transom. Complementary glass is also available to match up with many of our decorative units.

All toplights and sidelights must be coupled to the composite door.

Obscured Glass Options


All our door styles are also available in a standard range of carefully selected obscured glass options.
















MUIRFIELD SOLID

MUIRFIELD





Composite side panels are available to match selected door styles, or choose the Augusta Long which can go with any door.

Door Furniture

Standard Range

Standard Range **Colour Options**







Polished Smooth Black Chrome



Premium Antique Black



Satin

Graphite

Balmoral Lever Lever* Handle Default handle on all doors



* Split spindle version available

Balmoral Lever Pad Handle



Door sets with lever handles have a centrally set lock and hook locks close to the top and bottom.

All locks exceed current UK regulations and are made to high quality standards with ISO9001 and ISO14001 quality control.

Contemporary Knocker



Urn Knocker

with spyhole (Optional)

Horsetail Knocker



Premium Doctor Knocker





PAS 24 Security Letterplate



Standard Letterplate



Architectural Letterplate (Chrome, Graphite, Gold, Antique Black)



Heritage Range

Heritage Range **Colour Options**



Graphite

Antique

Black



Chrome

Heritage Lever Lever Handle



Heritage Letterplate



Heritage Centre Door Pull Also available in Smooth Black



Heritage **Bull Ring Knocker** Also available in Smooth Black



Heritage Finger Pull Also available in Smooth Black



Stainless Steel Range

Stainless Steel Range Colour Options



Brushed Stainless Steel

Pull Bar Handles

thumbturn internally

Round Steel 600mm, 1200mm, 1800mm. As standard, Pull bars are fitted externally only, with both a finger pull and



(Finish complements contemporary pull bar)



Finger Pulls



Escutcheons

Letterplate



Door furniture images are for illustration purposes only and door furniture may be subject to change.

Colours and styles may vary from those illustrated as we sometimes have to change suppliers for these products due to stock issues.

Max/Min heights including Standard Outer frame heads



EUROCELL min width 805mm max width 1033mm min width 790mm max width 1018mm




















EUROCELL min width 834mm max width 1033mm min width 819mm max width 1018mm









EUROCELL min width 859mm max width 1033mm VEKA min width 866mm max width 1018mm



MAXIMUM & eurocell MINIMUM HEIGHT Without Frame Extenders All together better Maximum Minimum Heights Heights including includina standard standard outer frame outer frame Std 80mm PVC threshold 2131mm 2031mm Low 65mm PVC threshold 2117mm 2017mm Ali. Low Threshold 2086mm 1986mm

Using slim Composite Door outerframe, the overall minimum

MAXIMUM & MINIMUM HEIGHT

widths can be reduced by 29mm

Without Frame Extenders or Cills



	Maximum Heights including standard outer frame	Minimum Heights including standard outer frame
Std 68mm PVC threshold	2117mm	2017mm
Ali. Low Threshold	2085mm	1985mm

EUROCELL min width 881mm max width 1033mm VEKA min width 866mm max width 1018mm



Please contact your installer/ supplier for clarification

in any case.

The minimum widths shown are the very minimum we can

supply a door at, however, this is dependant on the handle/lock

options required. For Eurocell

doors we do not recommend

going below 830mm in slim

65mm outer frame or 859mm in the standard 80mm outer frame

Lockdown mode Hidden locks engage when attacked



FITTED AS STANDARD

ULTION

Home Defence System

Your Door The Weak **Point**

Millions of doors in the UK can be opened quietly in under 10 seconds with normal tools.

Even the most secure multipoint hook mechanisms are disabled when the cylinder lock is snapped.

Securing your doors with Ultion defends your home from this and all other known attack methods.

74% of intruders go through the door

43% get through the door by forcing the lock

forced locks are snapped

£2000 **GUARANTEE**

If an intruder snaps Ultion and breaks into your home we'll pay you £2000.

Register your lock for free www.ultion-lock.co.uk

Frame Colour **Options**

Additional colours and finishes available upon request.

Some colours may be special order depending on door opening direction and outerframe thickness. Please check with your installer/ supplier.

Frame colours may differ slightly from door colours.





	1
EXTERNAL	INTERNAL
White	White
White Ash	White Ash
Golden Oak	Golden Oak
Golden Oak	White
Rosewood	Rosewood
Rosewood	White
Irish Oak	White
Anthracite Grey	Anthracite Grey
Anthracite Grey	White
Black Ash	Black Ash
Black Ash	White
Slate Grey	White
Chartwell Green	White
Cream White	White

GAILERY 44

Composite Door Collection





T 0808 123 12 32

E info@lovewindowsanddoors.co.uk

www.lovewindowsanddoors.co.uk







